

# Food Scrap Separation Training

### **RETHINK FOOD WASTE NEW YORK**







# Department of Environmental Conservation





**Resilient climate solutions** 



# **Training Topics**

Food Donation & Food Scraps Recycling Law

Indoor Collection

Outdoor Storage

Good Housekeeping

Transporting Material

Signage and Training



## **NYS Food Donation and Food Scraps Recycling Law** Effective January 1, 2022:

Businesses and institutions that generate an average of two or more tons/week must:

Donate excess edible food; and

### **Recycle all remaining food scraps**

\*If they are within 25 miles of an organics recycler

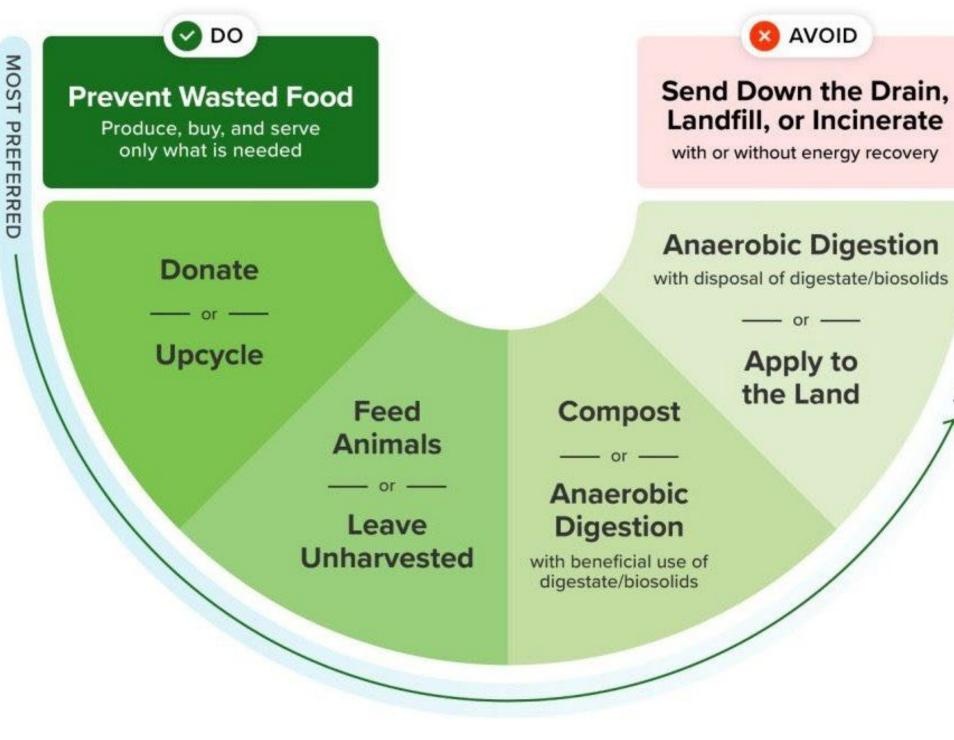
DEC Food Donation and Food Scraps Recycling law: https://tinyurl.com/2vwvz2bf



# **€EPA**

### Wasted Food Scale

How to reduce the environmental impacts of wasted food



October 2023



LEAST PREFERRED

### **Food Donation**

### Is there extra food that can be donated today?

### DONATE

- □ Whole fruits & vegetables
- □ Fresh dairy; milk and cheeses
- □ Grains; rice, bread, pasta
- □ Non-perishables in original packaging
- Perishable foods in original packaging
- □ Prepared Foods

### NO

Moldy, rotten, spoiled food Items past expiration date Food not held at proper temperatures



If you can't donate it - compost it! Compost bins are located



Call at today with questions or to schedule pickup! Store food in fridge located

Label and keep temperature log every \_\_\_\_\_ minutes.





## **Kitchen Separation**

Recommended practices for source separation, starting in the kitchen



### Hauler Collection Frequencies

Suggested timelines for hauler collection of food waste



### **Outdoor Storage Practices**

Guidelines for proper storage, from cleanliness to container maintenance









### On counters:

Place in dishwasher safe tubs/containers



# On the floor: Place in barrels or buckets





Be sure to clean carts and barrels frequently




Barrels and carts can be lined with bags\* \*confirm this with your hauler

# **Outdoor Storage Practices**



# **Good Housekeeping Practices**



### Photo Source: Black Earth Compost



## **Back of House Food Waste Collection**

### Food Scraps

### ALLFOOD SCRAPS

Fruit & vegetable peels Dairy, eggs, grains, bread Meat, fish, poultry Bones, shells

10

### NO

Tissues, napkins, paper towel Compostableware Coffee cups, wrappers Plastic, metal, glass

NTTO PROMINENT



### Trash

When in doubt, throw it out! It's better than contaminating the recycling bin.

Plastic bags, cling wrap, gloves Lids, utensils, straws Liquids, food-soiled materials Hot coffee cups, Styrofoam™ Chip bags and candy wrappe Tissues

NO Cardboard, paper Empty bottles and cans



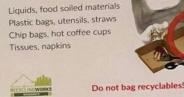
### **Mixed Recycling** 2


### EMPTY BOTTLES & CONTAINERS

Plastic, metal, glass Clean aluminum foil

### PAPER & FLAT CARDBOARD

NO Chip bags, hot coffee cups Tissues, napkins





### **Food Scraps**

### ALL FOOD SCRAPS

BLACK+ DECKER

Fruit & vegetable Dairy, eggs, grains, br Meat, fish, poultr



Trash m

When in doubt, throw it out! It's better than contaminating the recycling bin

ds utensils straws

NO



Char



### Front of House Food Waste Collection

please dispose of food scraps, liquids, and compostable containers here

### COMPOST

SOLD PROPERTY.



CONTRACTOR AND A CONTRACTOR OF A DATA STREET, AND A

RECYCLE

Please

### please dispose of remaining trash here





Tissues



# Signage is Key

**FOOD SCRAPS** 

### **ALL FOOD SCRAPS**

Fruit & vegetable peels Dairy, eggs, grains, bread Meat, fish, poultry Bones, shells

### NO

Oysters/Clam Shells Tissues, napkins, paper towels Compostableware Coffee cups, wrappers Plastic, metal, glass





Ostras/Conchas de Almejas Pañuelos de papel, servilletas, papel toalla Utensilios compostables Taza de café, envoltorios Plástico, metal, cristal



# **RESTOS DE ALIMENTOS**

### **TODOS LOS RESTOS DE ALIMENTOS**


Pieles de frutas y vegetales

Lácteos, huevos, granos, pan

Carne, pescado, aves

Huesos, cáscaras

### NO



### Contamination

Know the end site for your food scraps.

Know when your hauler will assess an extra charge or reject the load due to contamination.

# Little to No Contamination



# Minimal Contamination



# Moderate Contamination



# Heavy Contamination





# Recap

### Little to No Contamination

### Minimal Contamination

### Moderate Contamination







### Heavy Contamination



# How to Handle Contamination

Check bins periodically as they are being filled. If you notice contamination, remove it from the food scraps bin **using tongs or gloved hands.** 

Before emptying indoor collection bins into your hauler-provided outdoor bins, **check the bin for contamination**. If it is too contaminated, evaluate if it should be emptied onto the trash.

Know when your hauler will **assess an extra charge or reject the load** due to contamination.

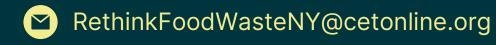
If issues arise, notify the manager for increased education and training.



# Thank you!



866.306.0911



www.centerforecotechnology.org/nywasteassistance/



